

### FIG WORKING WEEK 2017

Surveying the world of tomorrow – From digitalisation to augmented reality

lay 29 - June 2 Helsinki Finland







resented at the Fig Morking

# TEACHING SURVEYING IN THE DIGITAL WORLD

Paul F Kenny B.Surv, LS, G.Dip GIS
Surveying Teacher
Spatial & Surveying Department
National Environment Centre
TAFE NSW RIVERINA INSTITUTE

#### **Discussion**

- 1. Introduction
- 2. Course structure
- 3. Online study
- 4. Is online study for everyone?
- 5. What can go wrong?
- 6. Government views on online study
- 7. Where to from here?
- 8. Conclusions



#### 1. Introduction

- Reviewing the teaching of surveying.
- What can we learn from the "Old Days"
- Can traditional surveying be taught in a digital world?
  - Online
  - Face to face
- What can TAFE (Technical and Further Education) offer in this outside environment?
- Who is the audience?



### 1. Introduction (cont.)

Advantages of online study



TAFE NSW TEACHING SURVEYING IN THE DIGITAL WORLD

#### 2. Course Structure

#### **Core units**

Store and retrieve spatial data
Collect basic GNSS data
Read and interpret image data
Operate surveying equipment
Perform surveying computations
Produce computer aided drawings



### 2. Course Structure (cont.)

#### **Elective Units**

- Develop teams and individuals
- Manage projects
- Promote team effectiveness
- Implement and monitor environmentally sustainable work practices.
- Facilitate effective teamwork
- Facilitate effective workplace relationships.



### 2. Course Structure (cont.)

#### **Elective Units**

- Maintain workplace safety in the property industry.
- Organise field services.
- Organise equipment and supplies.
- Plan and conduct survey expeditions.
- Participate in spatial process improvement.



### 2. Course Structure (cont.)

#### **Elective Units**

- Operate spatial software applications.
- Prepare and present GIS data.
- Design a database.
- Apply site risk management system.



### 2. Course Structure (cont.)

How can this be achieved?

Skilled teachers



### 2. Course Structure (cont.)

How can this be achieved?

Committed students



### 2. Course Structure (cont.)

How can this be achieved?

Embracing employers



### 2. Course Structure (cont.)

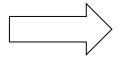
How can this be achieved?

Reliable IT infrastructure



### 3. Online study







Have I made the right decision?
Do I have the time?
What do I have to give up?
How long will it take?
Do I have the necessary skills?

# 3. Online study (cont.)

#### **Advantages**

- Do not have to attend classes.
- Can continue to work and earn money.



# 3. Online study (cont.)

#### **Advantages**

- Continue to learn on the job.
- Attend survey camps as required.
- Continuous training



# 4. Is online study for everyone?

#### Short answer – No.

- Online is undertaken at home or workplace. In the workplace mentors are available.
- Online is not restricted to certain hours as many students arrange online chats for different times of the day.



# 4. Is online study for everyone? (cont.)

#### Short answer – No.

- Teachers can be available on a wider time frame.
- Assignments can be checked, marked and potentially back to the student much quicker.



# 4. Is online study for everyone? (cont.)

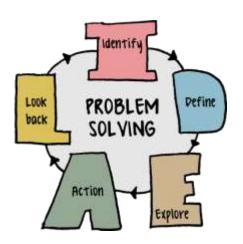
#### Short answer – No.

- Material can/ is being updated on line on a regular basis and referred to students quickly.
- Online is available anywhere provided you have Internet access and a computer.



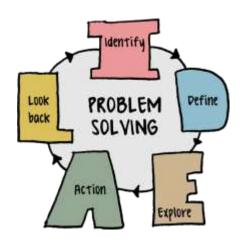
### 5. What can go wrong?

- Students asking other people to do their assignments. Tough one to monitor in an online program.
- Students not being able to attend training camps because they cannot afford to travel to the site, their employers will not allow time to attend or they think they know it all.
- Students not being able to enrol quickly and effectively.
- Students not being able to access assignments, materials, being surveying in the



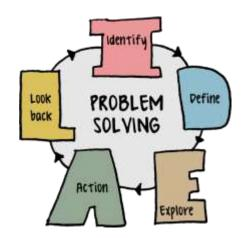
### 5. What can go wrong? (cont.)

- Equipment failures during training camps.
- Lack of equipment for training camps.
   Funding issue.
- Part time teachers; not their quality but having commitments elsewhere.
- Small numbers of teachers is an issue in that they need to take leave, unable to attend due to illness.
- Having to cover a wider part of the course than they have experience or qualifications in.



### 5. What can go wrong? (cont.)

 Students wanting to start a course at times other than at enrollment time. If they are willing to study then it is the writer's belief that they should be taken aboard.



# 6. Government views on online study.

The players in this show are:

- Government management and funding.
- Teaching staff skilled in professional areas.
- Students willing to commit to online study.
- Employers willing to commit to mentoring and funding training.



### 7. Where to from here?

Riverina TAFE has made a clear commitment to delivering online studies in a variety of areas

#### Areas of improvement

- Continually updating material as new concepts are developed in various professions.
- Developing short courses to meet industry needs, and value-add the full qualifications that are on offer.

### 7. Where to from here? (cont.)

- Ensuring industry is involved in the development and validation of training.
- Improvements in communication through IT solutions.
- Site visits as required to meet students and employers in order to gain ongoing knowledge into the various industries.

### 7. Where to from here? (cont.)

- Running face to face sessions to enhance online training.
- Teachers maintain skill sets through professional training and application.
- Adequate funding provided to maintain necessary equipment for face to face training sessions.

### 7. Where to from here? (cont.)

- Improved online registration of students.
- Ongoing improvement of websites for promoting online courses.
- Industry participation in promoting online courses.
- Management buy in of courses.



"Failure is not an option"

#### 8. Conclusion



"Develop a passion for learning. If you do, you will never cease to grow"

Anthony J D'angelo
TAFE NSW TEACHING SURVEYING IN THE

DIGITAL WORLD