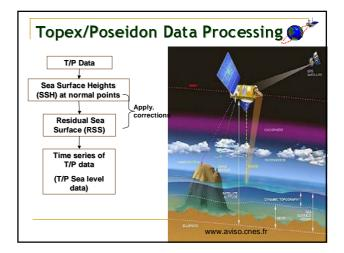
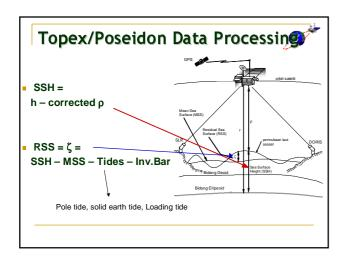
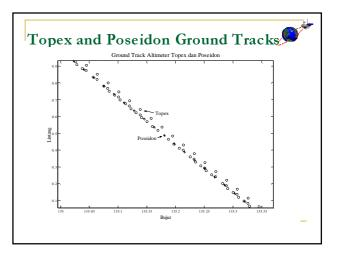


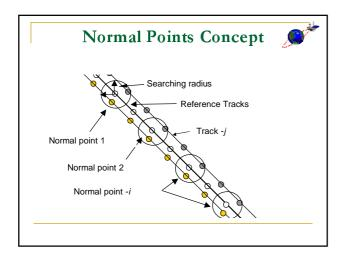
Data

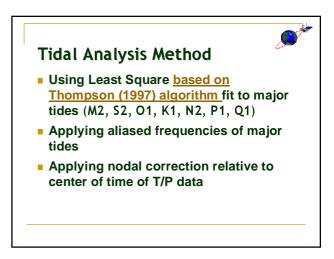
- T/P data is provided by NASA JPL PO.DAAC
- Five years T/P data spanning from Nov. 1994 to Dec. 1999 (about 189 cycles)
- Prigi tide gauge data of the same spanned time



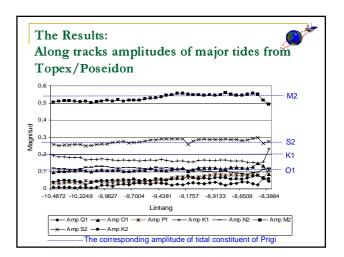




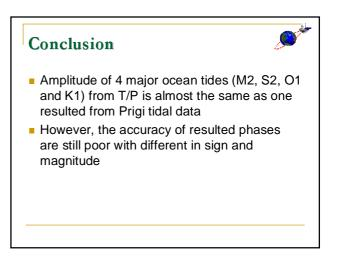





Aliasin	<u></u>		
Tidal	Period	Phase	Aliased Periods
constituents	(hour)	Advance	(days)
Q1	26.8684	-51.4669	69.3575
01	25.8193	78.0909	45.7111
P1	24.0659	-40.1588	88.8876
K1	23.9345	-20.6153	173.1538
N2	12.6583	-72.0467	49.5459
M2	12.4206	57.4754	62.1068
S2	12.0000	-60.7681	58.7417
K2	11.9836	-41.2007	86.6398



	Amplitude errors (%)			Mean
	Min.	Max.	Mean	Phase errors (⁰)
Q1	0,61	93,55	39,57	-59,97
	0,12	36,72	9,98	-121,41
P1	2,21	123,25	36,29	54,34
	4,71	25,29	17,54	-109,33
N2	0,61	50,44	27,59	89,76
	0,04	9,83	3,70	-200,96
S2	0,01	12,68	4.72	45,27





##